

#### 451/453 Series Fuse RoHS HF











#### **Agency Approvals**

AGENCY	AGENCY FILE NUMBER	AMPERE RANGE
<b>71</b>	E10480	6.3A - 15A
<b>(</b> )	LR29862	62mA - 15A
PS	NBK030205-E10480B NBK101105-E184655	1A - 5A 6.3A - 10A
(ŪL)	E10480	62mA - 5A

#### **Electrical Characteristics for Series**

% of Ampere Rating	Ampere Rating	Opening Time		
100%	100% 1/16 –15 4 hours, Mini			
200%	1/16 –10	5 sec., Maximum		
	12 –15	20 sec., Maximum		

## **Description**

The Nano<sup>2</sup> SMF Fuse is a very small, Wire-in-Air (WIA) square shape surface mount fuse which is very suitable for the secondary side circuit over-current protection applications and is designed for PCB using surface mount technology.

#### **Features**

- Very fast acting
- Small size
- Wide range of current rating available (62mA to 15A)
- Wide operating temperature range
- Low temperature de-rating
- RoHS compliant
- Halogen Free

#### **Applications**

- Notebook PC
- LCD/PDP TV
- LCD monitor
- LCD/PDP panel
- LCD backlight inverter
- Portable DVD player
- Power supply
- Networking
- PC server
- Cooling fan system
- Storage system

- Telecom system
- Wireless basestation
- White goods
- Game console
- Office Automation equipment
- Battery charging circuit protection
- Industrial equipment
- Medical equipment
- Automotive

# Surface Mount Fuses NANO<sup>2®</sup> > Very Fast-Acting > 451/453 Series



# **Electrical Specifications by Item**

	Max		Nominal Cold Nominal	Nominal	Agency Approvals				
Rating (A)	Amp Code	Voltage Rating (V)	Interrupting Rating	Resistance (Ohms)		71	<b>(</b>	PS E	(ÎT)
0.062	.062	125		5.5000	0.00019		×		Х
0.080	.080	125		4.0500	0.00033		×		X
0.100	.100	125		3.1000	0.00138		×		X
0.125	.125	125		1.7000	0.00286		X		X
0.160	.160	125		1.2157	0.0048		X		Х
0.200	.200	125		0.8372	0.0089		X		X
0.250	.250	125		0.5765	0.0158		X		Х
0.315	.315	125		0.3918	0.0311		X		X
0.375	.375	125		0.6100	0.0425		X		X
0.400	.400	125		0.5600	0.0484		X		X
0.500	.500	125		0.4200	0.0795		X		X
0.630	.630	125		0.3050	0.143		X		X
0.750	.750	125	50 amperes @125VAC/VDC	0.2450	0.185		X		X
0.800	.800	125	300 amperes @32VDC	0.2120	0.271		X		X
1.00	001.	125	PSE: 100 amperes	0.1530	0.459		X	X	X
1.25	1.25	125	@100VAC	0.0780	0.664		X	X	X
1.50	01.5	125		0.0630	0.853		×	X	X
1.60	01.6	125		0.0580	1.060		×	Х	Х
2.00	002.	125		0.0367	0.530		×	X	Х
2.50	02.5	125		0.0286	1.029		×	Х	X
3.00	003.	125		0.0227	1.650		X	X	X
3.15	3.15	125		0.0215	1.920		X	X	X
3.50	03.5	125		0.0200	2.469		X	X	X
4.00	004.	125		0.0160	3.152		X	X	X
5.00	005.	125		0.0125	5.566		X	X	X
6.30	06.3	125		0.0096	9.170	X	X	X	
7.00	007.	125		0.0090	10.32	X	X	X	
8.00	008.	125		0.0077	20.23	Х	Х	Х	
10.0	010.	125	35 amperes @125 VAC/ 50 amperes @125 VDC 300 amperes @32 VDC PSE: 100 amperes @100VAC	0.0056	26.46	х	х	х	
12.0	012.	65	50 amperes @65 VAC/VDC	0.0049	47.97	×	Х		
15.0	015.	65	300 amperes @24 VDC	0.0037	97.82	Х	Х		

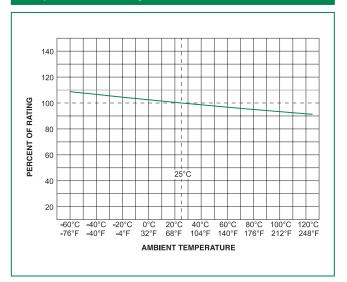
#### Notes:

<sup>-</sup> I<sup>2</sup>t calculated at 8ms.

<sup>-</sup> Resistance is measured at 10% of rated current, 25°C



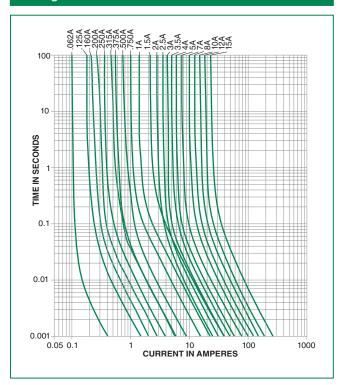
### **Temperature Rerating Curve**



#### Note:

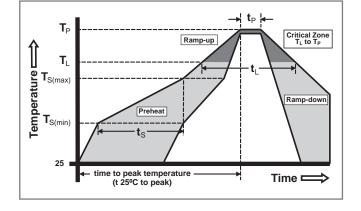
1. Derating depicted in this curve is in addition to the standard derating of 25% for continuous operation.

# **Average Time Current Curves**



# **Soldering Parameters**

Reflow Co	ndition	Pb – Free assembly	
Pre Heat	- Temperature Min (T <sub>s(min)</sub> )	150°C	
	- Temperature Max (T <sub>s(max)</sub> )	200°C	
	- Time (Min to Max) (t <sub>s</sub> )	60 – 120 secs	
Average ramp up rate (Liquidus Temp (T <sub>L</sub> ) to peak		5°C/second max.	
T <sub>S(max)</sub> to T <sub>L</sub> - Ramp-up Rate		5°C/second max.	
Reflow	- Temperature (T <sub>L</sub> ) (Liquidus)	217°C	
	- Temperature (t <sub>L</sub> )	60 - 90 seconds	
Peak Temperature (T <sub>P</sub> )		250 <sup>+0/-5</sup> °C	
Time within 5°C of actual peak Temperature (t,)		20 - 40 seconds	
Ramp-down Rate		5°C/second max.	
Time 25°C to peak Temperature (T <sub>P</sub> )		8 minutes max.	
Do not exceed		260°C	
		260°C Peak	



Wave Soldering Parameters

Temperature, 10 seconds max.

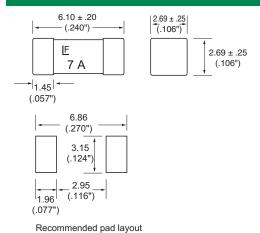


#### **Product Characteristics**

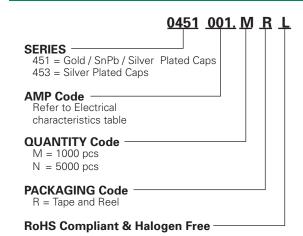
Materials	Body: Ceramic Terminations: Gold-Plated Caps (for 451 RoHS/HF series) SnPb Plated Caps (for 451 Non-RoHS series) Silver-plated Caps (for 451 RoHS below 160mA Rating & 453 Series)	
Product Marking	Brand, Ampere Rating	
Operating Temperature	-55°C to 125°C	
Moisture Sensitivity Level	Level 1, J-STD-020C	
Solderability	MIL-STD-202, Method 208	
Insulation Resistance (after Opening)	MIL-STD-202, Method 302, Test Condition A (10,000 ohms minimum)	

Thermal Shock	MIL-STD-202, Method 107, Test Condition B, 5 cycles, -65°C / +125°C, 15 minutes @ each extreme	
Mechanical Shock	MIL-STD-202, Method 213, Test I: Deenergized. 100G's pk amplitude, sawtooth wave 6ms duration, 3 cycles XYZ+xyz = 18 shocks	
Vibration	MIL-STD-202, Method 201: 0.03" amplitude, 10-55 Hz in 1 min. 2hrs each XYZ=6hrs	
Moisture Resistance	MIL-STD-202, Method 106, 10 cycles	
Salt Spray	MIL-STD-202, Method 101, Test Condition B (48hrs)	
Resistance to Soldering Heat	MIL-STD-202, Method 210, Test condition B (10 sec at 260°C)	

#### **Dimensions**



# **Part Numbering System**



#### NOTE: "L" suffix applies to 451 series only

- 451 series may be ordered as either "RoHS and HF" ("L" suffix) or non-RoHS (no suffix) version.
- 453 series is available only as RoHS compliant version and does not require "L" suffix. Please do not include "L" suffix within 453 series ordering instructions.

## **Packaging**

Packaging Option	Packaging Specification	Quantity	Quantity & Packaging Code
12mm Tape and Reel	EIA RS-481-2 (IEC 286, part 3)	5000	NR
12mm Tape and Reel	EIA RS-481-2 (IEC 286, part 3)	1000	MR